# **E-Claims Actions Instructions**



Electronic Proof of Claim Filing (ePOC), Electronic Withdrawal of Claim Filing (eWOC), and Electronic Proof of Claim Supplementation (eSUPP) are programs designed to streamline claims processing by allowing Creditors to file, amend, withdraw, and supplement a claim over the internet from a link on the Court's <u>website</u>. The ePOC program will automatically prepare the Official Bankruptcy Proof of Claim form (B410) based on the information entered into the program whereas filers will need to complete the relevant forms in advance and attach them when using eWOC and eSUPP. When the filing for Proof of Claim, Amended Claim, Withdrawal of a Claim, or Claim Supplement is complete, a confirmation message shows the claim or pleading was officially filed with the Court.

This document contains detailed instructions on how to file, amend, withdraw, and supplement Proof of Claim using the electronic claims actions programs.

# **Table of Contents**

# Filing a Proof of Claim

Page 2

A proof of claim is a pleading by a party asserting a right to payment from the bankruptcy estate.

### Adding an Attachment for a Proof of Claim

Page 7

An attachment to a claim, such as an exhibit summary, supports the Creditor's right to payment.

### Filing an Amended Proof of Claim

Page 8

An Amended Proof of Claim is filed when a Creditor needs to change information for a Proof of Claim that is already on file with the Court.

### Withdrawing a Claim

Page 11

A <u>withdrawal of claim</u> is typically filed when the claim was filed in the wrong case or when the Creditor no longer wants the claim on file.

### Supplementing a Claim

Page 13

A proof of claim is supplemented when a Creditor needs to provide further information for a Proof of Claim that is already on file with the Court or a Debtor needs to respond to that information.

### ePOC Data Entry Screen

Appendix I

This document is a sample of the data entry screen in ePOC.

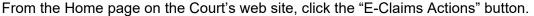
### Official Bankruptcy Proof of Claim (B410)

Appendix II

This document is a sample of the Proof of Claim form created by ePOC.

Please contact the Help Desk at 1-866-803-9517 with questions about the claims actions programs

# Filing a Claim





### Click the "File/Amend a Claim" link.

Home » Electronic Filing

# Electronic Proof of Claim Filing/Supplementation/Withdrawal

Attention: The recommended browser for ePOC, eSUPP, and eWOC are Microsoft Edge or latest Mozilla Firefox. **ePOC**, **eSUPP**, **and eWOC do not work when using Chrome as your internet browser**. To avoid any errors in filing your claim only use Microsoft Edge or latest Mozilla Firefox.

# ePOC (Electronic Proof of Claim Filing)

ePOC (Electronic Proof of Claim Filing) is a program designed to streamline claims processing by allowing Creditors to file a claim, amend a claim, and withdraw a claim via the internet. The ePOC program will automatically prepare the official Bankruptcy Proof of Claim (B410) form based on the information entered into the program. (Version 5.0 12/19/2016)



File/Amend a Claim

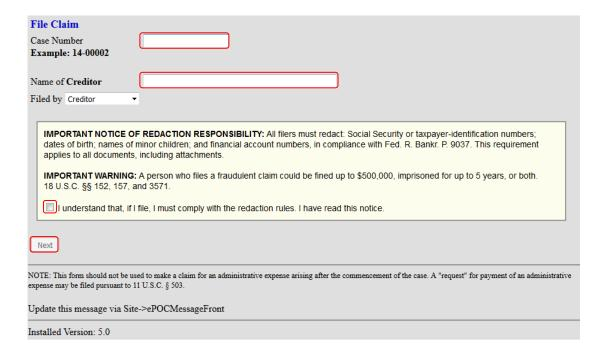
Enter the case number.

Enter the name of the Creditor filing the claim.

Select the party filing the claim by using the drop down list for the "Filed by" box. (i.e., creditor, creditor attorney, debtor, debtor attorney or trustee)

Read the Redaction Notice and ensure the information being filed is in compliance. Check the Redaction box.

Click the "Next" button.



### NOTE:

If only a portion of the Creditor's name is entered in the "Name of Creditor" box, ePOC will pull all the Creditor names in the case which contain that specific information in their name. To see all Creditor names leave the Creditor name box blank.

Click the radio button for the correct Creditor.



### NOTE:

The creditor's name and address <u>must be an exact match</u>. If it is not, please click the "Creditor not listed" radio button to create a new creditor record. You will be required to add the creditor's name and address when creating a new creditor record.

Verify the case information and the creditor information. United States Bankruptcy Court Eastern District of Missouri (Test) You selected "FILED BY" as CREDITOR. If this is incorrect, START OVER!! ALL "Yes/No" Questions MUST be ANSWERED CONFIRM this is the CORRECT Case Debtor 1 Frosty Snowman Debtor 2 **Fancy Snowman** (Spouse, if filing) 13-40273 Case number: Fill in all the information about the claim as of the date the case was filed. That date is on the notice of bankruptcy (Form 309) that you received. Part 1: Identify the Claim 1 Creditor Name Bank of America P.O. Box 79408 St. Louis, MO 63177 Telephone Number: Email: Other names the creditor used with the debtor

The Bankruptcy Court for the Eastern District of Missouri requires users of the NOTE: POC program to provide a telephone number for the Creditor's contact person.

If payment should be sent to an address different from the creditor's address, be sure to check the "Payment Address differs from Notice Address" box to enter the payment address.



In order for the Official Proof of Claim (B410) Form to be created properly, each of the following sections are required to be completed:

- 1 Identify the Claim
- 2 Has this claim been acquired from someone else?
- 3 Where should notice and payments to the creditor be sent?
- 4 Does this claim amend one already filed?
- 5 Do you know if anyone else has filed a proof of claim for this claim?
- 6 Do you have any number you use to identify the debtor?
- 7 How much is the claim?
- 8 What is the basis of the claim?
- 9 Is all or part of the claim secured?
- 10 Is this claim based on a lease?
- 11 Is this claim subject to a right of setoff?
- 12 Is all or part of the claim entitled to priority under 11 U.S.C. §507(a)?
- 13 Do you wish to add supporting documentation? (see page 6)
- 14 Signature

After completing the above sections and the reCAPTCHA process, click "Submit Claim" button.



See **Appendix I** for an example of the ePOC data entry screens.

Receive a confirmation screen.



See **Appendix II** for an example of the Official Bankruptcy Proof of Claim (B410) Form.

# Adding an Attachment for a Proof of Claim

External Filers who wish to provide parties in the case a list of supporting documents available for a Proof of Claim filing may use the Court's <a href="Exhibit Summary">Exhibit Summary</a> (Local Form 9) to create a list of the available supporting documents; convert that document to a PDF and then file that PDF as an attachment when filing the Proof of Claim.

NOTE:

Exhibit Summary PDFs must comply with the <u>Local Rules</u> of the Bankruptcy Court for the Eastern District of Missouri, specifically L.R. 9040 and L.R. 9037.

At the Supporting Documentation screen, Creditors should click the "Browse" button to select the location of their PDF file of the supporting documentation for the Claim being filed. DO NOT attach Form B410 – Proof of Claim

If multiple PDFs need to be filed for a Proof of Claim, click the "Add Attachment" button. Once all PDFs have been attached, click the "File Proof of Claim" button.

When you are done adding attachments, click the "File Proof of Claim" button.

SUPPORTING DOCUMENTATION (files should be limited to 15 Mb in size.)		
	Exhibit Summary.pdf	Remove
	Browse No file selected.	
	Add Additional Attachment File Proof of Claim	

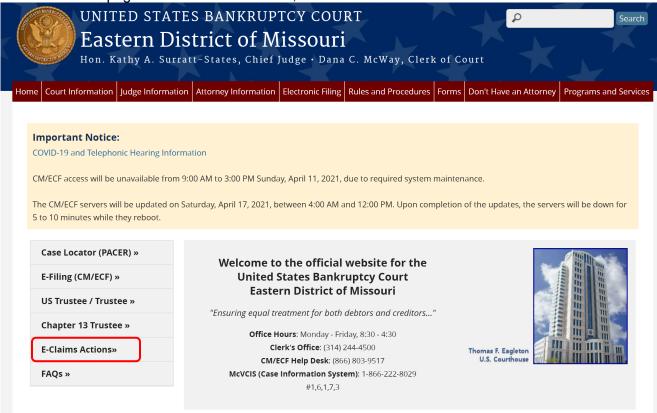
### Receive a confirmation screen.

Sucessful verification Processing	
Your claim was successfully filed in case number 13-40273.  Your claim number is 21.	
Open in new window: Click 21 to view/print your filed claim.  Note: Any attachment(s) added will NOT be available	
to view/print unless you have a Pacer account.  File additional claims	

Click the link "File additional claims" to file more claims.

# Filing an Amended Proof of Claim

From the Home page on the Court's web site, click the "E-Claims Actions" button.



Click the "File/Amend a Claim" link.

Home » Electronic Filing

# Electronic Proof of Claim Filing/Supplementation/Withdrawal

Attention: The recommended browser for ePOC, eSUPP, and eWOC are Microsoft Edge or latest Mozilla Firefox. **ePOC**, **eSUPP**, **and eWOC do not work when using Chrome as your internet browser**. To avoid any errors in filing your claim only use Microsoft Edge or latest Mozilla Firefox.

# ePOC (Electronic Proof of Claim Filing)

ePOC (Electronic Proof of Claim Filing) is a program designed to streamline claims processing by allowing Creditors to file a claim, amend a claim, and withdraw a claim via the internet. The ePOC program will automatically prepare the official Bankruptcy Proof of Claim (B410) form based on the information entered into the program. (Version 5.0 12/19/2016)



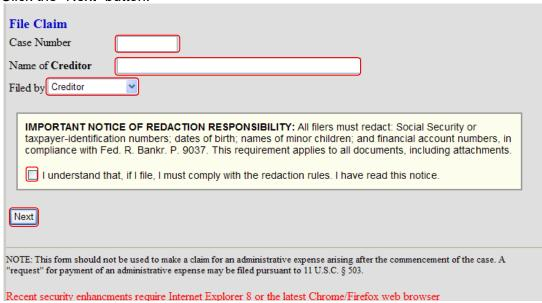
File/Amend a Claim

Enter the case number.

Enter the name of the Creditor.

Read the Redaction Notice and ensure the information being filed is in compliance. Check the Redaction box.

Click the "Next" button.

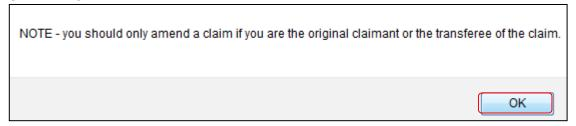


Check the box for Amended Claim, which is located in section 4.

4. Does this claim ar	nend one already filed? Yes 🗹 No 🗔
Court Claim Number:	▼ Filed on: ▼ ,

A warning message appears advising that only the original claimant (or transferee of the claim) should file an Amended Claim.

Click the "OK" button.



From the drop down list, select the number of the Claim to be amended.

The "Filed on" date will automatically populate based on the claim number selected.



After completing all sections and the reCAPTCHA process, click "Submit Claim" button.

# Receive a confirmation screen.

Successful verification ...

Your claim was successfully filed in case number 13-40273.

Your claim number is 36.

Open in new window: Click 36 to view/print your filed claim.

Note: Any attachment(s) added will **NOT** be available to view/print unless you have a Pacer account.

File additional claims

# Withdrawing a Claim

When a Creditor wants to withdraw a Proof of Claim, they may complete a Withdrawal of Claim Form (Local Form 50). Do not include the Official Bankruptcy Proof of Claim Form (B410) that is being withdrawn as a part of the PDF document.



Click the "Withdraw a Claim" link.

# eWOC (Electronic Withdrawal of Claim Filing)

eWOC (Electronic Withdrawal of Claim Filing) is a program designed to streamline withdrawals of claim by allowing Creditors to withdraw a claim or amended claim via the internet. The Bankruptcy Court has developed Local Form 50 (Withdrawal of Claim) to further ease the process of withdrawing claims. Filers should follow the instructions accompanying Local Form 50 to fill in the required information and then attach the completed PDF document when withdrawing their claim using eWOC.

Withdraw a Claim

### Click the "Withdraw a Claim" button.

# DO YOU WANT TO FILE A WITHDRAWAL OF CLAIM OR AN AMENDED CLAIM?

A withdrawal of claim is typically filed when the claim was filed in error and there are no funds due the creditor. If you file a withdrawal of claim in a case where you have received distributions from the Trustee, the Trustee will contact you regarding a refund of those funds.

An amendment of a claim is filed when there is a change in the amount due, the classification of the claim or if there is documentation that needs to be added or changed. If you wish to file an amended claim, click on "Proof of Claims" check the box to indicate the claim is amending a previously filed claim; and enter the pertinent information on the claim form.

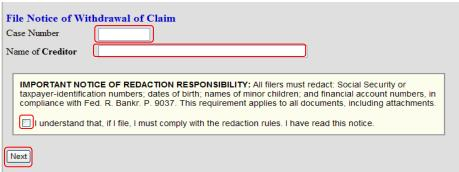
Withdraw Claim Pro
--------------------

Enter the case number.

Enter the name of the Creditor.

Read the Redaction Notice and ensure the information being filed is in compliance. Check the Redaction box.

Click the "Next" button.



Verify the case information to ensure the appropriate case and claims are displayed.

Check the box next to the claim number you wish to withdraw.

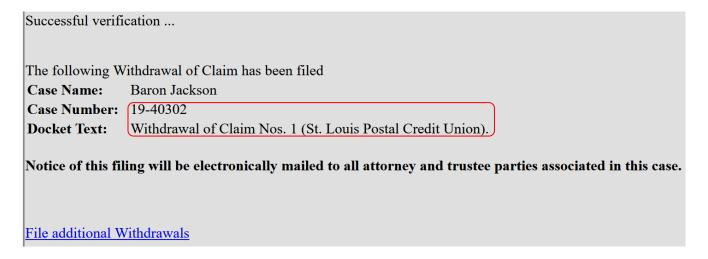
Case Number Debtor **		13-40273	_		
		Frosty Snowman			
Joint Debto	or	Fancy Snowman			
Select Clair	m(s) to be	Withdrawn			
Claim	Creditor		Total Claimed	Filed	
□ 5	Bank of A	America	\$125000.0	06/04/2013	
<b>18</b>	Bank of A	America	\$10000.0	06/17/2013	
Documents	Documents:				
• Docu	Documents are required to be PDF files.				
• Docu	Documents are NOT to exceed 15 Mb in size.				
	<ul> <li>The Proof of Claim being withdrawn should NOT be attached to represent the withdrawal of claim document.</li> </ul>				
Select the N	Select the Notice of Withdrawal of Claim (required) Browse No file selected.				

Creditors will need to browse their files for the PDF document that was previously created for this filing.

Complete the reCAPTCHA process and click the "Submit Withdrawal of Claim" button.



Receive a confirmation screen.



# Supplementing a Claim

When a Creditor wants to supplement a Proof of Claim by filing a (1) Notice of Post-petition Mortgage Fees, Expenses, and Charges (B 410S-2), (2) Proof of Claim Attachments 3001(c)(1) and (d) (B 410A), or (3) Supplemental Proof of Claim for CARES Forbearance Claim (B 4100S), filers should follow the instructions accompanying the various forms to fill in the required information. Once complete, filers will attach the PDF document when supplementing their claim using eSUPP.

To supplement a Proof of Claim using eSUPP, complete the following steps.



Click the "Supplement a Claim" link.

# eSUPP (Electronic Proof of Claim Supplementation)

eSUPP (Electronic Proof of Claim Supplementation) is a program designed to streamline supplementing proofs of claims by allowing Creditors to file various supporting documents. These include: (1) Notice of Post-petition Mortgage Fees, Expenses, and Charges (B 410S-2), (2) Proof of Claim Attachments 3001(c)(1) and (d) (B 410A), and (3) Supplemental Proof of Claim for CARES Forbearance Claim (B 4100S). Filers should follow the instructions accompanying the various forms to fill in the required information and then attach the completed PDF document when supplementing their claim using eSUPP.

Supplement a Claim

Click the "Claim Supplement or Attachment" button.

# Proof of Claim 410 Supplements or Attachments By clicking "Claim Supplement or Attachment" below, the filer understands he/she is required to serve the notice submitted on the debtor, debtor's counsel, and the trustee and confirms that a certificate of service is attached to the Supplement. Claim Supplement or Attachment

Enter the case number.

Enter the name of the Creditor or, if the specific name is unknown, leave the field blank.

Read the Redaction Notice and ensure the information being filed is in compliance.

Check the Redaction box.

Click the "Next" button.

File Claim Supplement or Attachment Attention: The recommended browsers for ePOC are Microsoft Edge or latest Mozilla Firefox. To avoid any errors in filing your claim do not use any other browser.				
Case Number Example: 14-00002	21-40002 Find This Case	е		
Name of Creditor Filed by Creditor	ABC Bank			
dates of birth; names of n applies to all documents,  This is a restricted govern purpose, and all access a protection of system secuto CM/ECF, users expressevidence of unlawful activ  IMPORTANT WARNING:  18 U.S.C. §§ 152, 157, and	ninor children; and financial account numbers including attachments.  Inment website for official court business only. attempts, may be recorded and monitored by jurity, performance of maintenance and for appsly consent to system monitoring and to officivity is discovered, including unauthorized accounts. A person who files a fraudulent claim could be	must redact: Social Security or taxpayer-identification numbers; in compliance with Fed. R. Bankr. P. 9037. This requirement  All activities of CM/ECF subscribers or users of this system for any persons authorized by the federal judiciary for improper use, propriate management by the judiciary of its systems. By subscribing all access to data reviewed and created by them on the system. If ess attempts, it may be reported to law enforcement officials.  The fined up to \$500,000, imprisoned for up to 5 years, or both.  The property of the		

Verify the case information to ensure the appropriate case and claims are displayed. Select the claim number you wish to supplement.

Case Number 21-40003				
Debtor	Bob Wilson			
Select Cla	aim to be Supplemented			
Claim C	Creditor	Total Claimed	Filed	
O 1 A	Ameren Missouri	\$475.00	01/15/2021	
O 2 A	Acceptance Now	\$897.25	01/15/2021	
3 A	ABC Credit Union	\$2589.25	02/23/2021	
O 4 A	Aargon Resolution Service	\$2000.00	01/15/2021	
O 5 B	Bridgeton Emergency Group LLC	\$3000.00	01/15/2021	
○ 6 N	Many Choices Recovery Inc	\$4000.00	01/15/2021	
O 7 E	Discover Financial Services	\$4752.25	02/02/2021	
O 8 P	Parker Furniture	\$478.25	02/02/2021	
O 9 A	ABC Credit Union	\$258000.00	02/23/2021	
O 10 F	ingerhut	\$328.00	03/15/2021	
	•		rent agency INSTEAD of the Court AND your claim is NOT listed above.	
Otherwise	Otherwise, select the claim from the above list.			

Creditors will need to browse their files for the PDF document that was previously created for this filing.

Select the type of supplement to be filed

Type of Supplement to be Filed (select one):
<ul> <li>Supplement 2 - Notice of Postpetition Fees, Expenses, and Charge</li> <li>Proof of Claim Attachment 3001(c)(1) and (d)</li> <li>Supplemental Proof of Claim for CARES Forbearance Claim</li> </ul>

Creditors will need to click the "Choose File" button to browse their files for the PDF document they previously created for this filing.

# **Documents:**

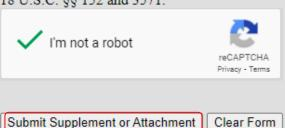
- · Documents are required to be PDF files.
- Documents are NOT to exceed 15 Mb in size.
- The Proof of Claim being supplemented should NOT be attached. The **Supplement** and the **Certificate of Service** need to be attached as a single PDF.

Select the Supplemental PDF (required) Choose File form\_4100s\_0221\_0.pdf

Complete the reCAPTCHA process and click Submit Supplement or Attachment

Penalty for making a false statement: Fine of up to \$500,000 or imprisonment for up to 5 years, or both. 18 U.S.C. §§ 152 and 3571.

\*\* Verify debtor name(s) prior to submitting supplement.



Receive a confirmation screen.

Successful verification ...

The following Supplement of Claim has been filed

Case Name: Bob Wilson
Case Number: 21-40003

Docket Text: Supplement of Claim No. 3 (ABC Credit Union).

File additional Supplements or Attachments

# Appendix I - ePOC data entry screen

The following is an example of the data entry screen for submitting a Proof of Claim (Official Form B410) using the Electronic Proof of Claim (ePOC) program. Be aware that some fields are required to completed while other fields are optional. Hyperlinks to the instructions are provided for additional explanation of what information is to be provided in a specific field.

You selected "FILED BY" as CREDITOR. If this is incorrect, <u>START OVER!!</u>			
ALL "Yes/No" Questions	IUST be ANSWERED		
CONFIRM this is the C	RRECT Case		
Debtor 1	Frosty Snowman		
Debtor 2 (Spouse, if filing)	Fancy Snowman		
Case number:	13.40273		
Fill in all the information a	ut the claim as of the date the case was filed. That date is on the notice of bankruptcy (Form 309) that you received.		
Part 1: Identify the Claim			
1. Creditor Name	Bank of America P.O. Box 79408 St. Louis, MO 63177		
	elephone Number: Email:		
	Email.		
	Other names the creditor used with the debtor		
2. Has this claim been acc	red from someone else? Yes 🔲 No 🗹		
3. Where should notices a	payments to the creditor be sent? (Notice Address Completed in Section 1)		
Federal Rule of Bankrupt	Procedure (FRBP) 2002(g)		
CHECK if Payment A	ress differs from Notice Address		
	Uniform claim identifier for electronic payments in chapter 13 (if you use one):  (See instructions)		
4. Does this claim amend o	already filed? Yes 🔲 No 🔲		
5. Do you know if anyone el	has filed a proof of claim for this claim? Yes 🗆 No 🗀		
Part 2: Give Information	bout the Claim as of the Date the Case Was Filed		
6. Do you have any number	ou use to identify the debtor? Yes 🗆 No 🗀		
7. How much is the	Does this amount include interest or other charges?		
claim? (required)	<ul> <li>No</li> <li>Yes. Attach statement itemizing interest, fees, expenses, or other charges required by Bankruptcy Rule 3001(c)(2)(A).</li> </ul>		
If you have entered a claim amou	of \$0, the claim amount is unknown, or the claim is unliquidated, please enter a brief explanation.		

8. What is the basis of the claim? (required)	Examples: Goods sold, money loaned, lease, services performed, personal injury or wrongful death, or credit card.		
	Attach redacted copies of any documents supporting the claim required by Bankruptcy Rule 3001(c).		
	Limit disclosing information that is entitled to privacy, such as healthcare information.		
	(See instructions)		
9. Is all or part of the claim secured?	✓ No ✓ Yes. The claim is secured by a lien on property.		
10.Is this claim based on a lease?	▼ No □ Yes. Amount necessary to cure any default as of the date of the petition. \$		
right of setoff?	No Yes. Identify the property:		
12. Is all or part of the claim entitled under 11 U.S.C. § 507(a)?	to priority No Amount entitled to priority Yes Check all that apply:		
Documents: Attach redacted cop	pies of any documents that show that the debt exists, a lien secures the debt, or both.		
	ocuments that show perfection of any security interest or any assignments or transfers of the debt. In addition to the documents, a le of Bankruptcy Procedure (called "Bankruptcy Rule") 3001(c) and (d). (See instructions, and the definition of "redacted".)		
	ched to the Proof of Claim after the information for the form is submitted.		
Attachments to the Proof of Claim ar			
Attachments to the Proof of Claim ar	e NOT to exceed 15 Mb in size.		
Multiple attachments to the Proof of	Claim are permitted.		
	f Claim form as an attachment to this filing. Attaching a completed Proof of Claim will result in multiple versions of the form being of claim form plus the proof of claim attached). If filing an Amended Proof of Claim, the attachment of the previously filed claim is		
Note: You will have the	option to select files to upload for this claim once you click on the "Submit Claim" button below		
	Do you wish to attach supporting documentation? O Yes O No		

Part 3: Sign Below	
The person completing this proof of claim must sign and date it. FRBP 9011(b).  If you file this claim electronically, FRBP 5005(a)(2) authorizes courts to establish local rules specifying what a signature is.  A person who files a fraudulent claim could be fined up to \$500,000, imprisoned for up to 5 years, or both. 18 U.S.C. §§ 152, 157 and 3571.	Check the appropriate box: (required)    I am the creditor.   I am the creditor's attorney or authorized agent.   I am the trustee, or the debtor, or their authorized agent. Bankruptcy Rule 3004.   I am a guarantor, surety, endorser, or other codebtor. Bankruptcy Rule 3005.  I understand that an authorized signature on this Proof of Claim serves as an acknowledgment that when calculating the amount of the claim, the creditor gave the debtor credit for any payments received toward the debt.  I have examined the information in this Proof of Claim and have a reasonable belief that the information is true and correct.  I declare under penalty of perjury that the foregoing is true and correct.  Print the name of the person who is completing and signing this claim:  Signature*  *Type Full Name (required)  Title  Company  Identify the corporate servicer as the company if the authorized agent is a servicer
Penalty f	Address  Number and Street  (City, State, Zip)  Contact Phone: Email:  Fine of up to \$500,000 or imprisonment for up to 5 years, or both.  18 U.S.C. §§ 152, 157, and 3571.  I'm not a robot  Submit Claim Clear Form ** Verify debtor name(s) prior to submitting claim to be filed.

# Appendix II - Proof of Claim (B410) Form created by ePOC

Fill in this information to identify the case:			
Debtor 1 Baron Jackson			
Debtor 2	ı		
(Spouse, if filing)			
United States Bankruptcy Court			
Case number: 19-40302			

**FILED** 

U.S. Bankruptcy Court Eastern District of Missouri

3/29/2021

Dana C. McWay, Clerk

**Sample Proof of Claim** 

# Official Form 410 Proof of Claim

04/19

Read the instructions before filling out this form. This form is for making a claim for payment in a bankruptcy case. Do not use this form to make a request for payment of an administrative expense. Make such a request according to 11 U.S.C. § 503.

Filers must leave out or redact information that is entitled to privacy on this form or on any attached documents. Attach redacted copies of any documents that support the claim, such as promissory notes, purchase orders, invoices, itemized statements of running accounts, contracts, judgments, mortgages, and security agreements. Do not send original documents; they may be destroyed after scanning. If the documents are not available, explain in an attachment.

A person who files a fraudulent claim could be fined up to \$500,000, imprisoned for up to 5 years, or both. 18 U.S.C. §§ 152, 157, and 3571.

Fill in all the information about the claim as of the date the case was filed. That date is on the notice of bankruptcy (Form 309) that you received.

Part 1: Identify the Claim						
1.Who is the current creditor?	St. Louis Postal Credit Union					
	Name of the current creditor (the person or entity to be paid for this claim)  Other names the creditor used with the debtor					
2.Has this claim been acquired from someone else?	✓ No ☐ Yes. From whom?					
3.Where should notices and payments to the creditor be sent?	Where should notices to the creditor be sent? Where should payments to the creditor be different)					
	St. Louis Postal Credit Union					
Federal Rule of Bankruptcy Procedure (FRBP) 2002(g)	Name	Name				
	1720 Market St., Rm. 1001 St. Louis, MO 63166–9865					
	Contact phone314-244-4500	Contact phone				
	Contact email	Contact email				
	Uniform claim identifier for electronic payments in chapter 13 (if you use one):					
4.Does this claim amend one already filed?	<ul><li>✓ No</li><li>Yes. Claim number on court claims registry (if known</li></ul>	) Filed on				
5.Do you know if anyone	☑ No	MM / DD / YYYY				
else has filed a proof of claim for this claim?	☐ Yes. Who made the earlier filing?					

Official Form 410 Proof of Claim page 1

Part 2: Give Information	Abo	ut the Claim as of the Date tl	he Case Was Filed	Sar	nple Proof	of Claim	
6.Do you have any number you use to identify the debtor?	□ <b>⊻</b>	No Yes. Last 4 digits of the debtor's ac	count or any number you use	to identify th	e debtor:	4567	
7.How much is the claim?	\$ 1000.00 Does this amount include interest or other charges?					_	
		☐ Yes. Attach statement itemizing interest, fees, expenses, or other charges required by Bankruptcy Rule 3001(c)(2)(A).					
8.What is the basis of the claim?	dea Ban	amples: Goods sold, money loaned, lease, services performed, personal injury or wrongful tht, or credit card. Attach redacted copies of any documents supporting the claim required by hkruptcy Rule 3001(c).  it disclosing information that is entitled to privacy, such as healthcare information.  Services performed					
9. Is all or part of the claim secured?		Yes. The claim is secured by a  Nature of property:  ☐ Real estate. If the claim	a lien on property.  n is secured by the debto laim Attachment (Official				
		Basis for perfection:					
		Attach redacted copies of do interest (for example, a mort document that shows the lie	gage, lien, certificate of t	itle, financ			
		Value of property:	\$				
		Amount of the claim that is secured:	\$	\$			
		Amount of the claim that is unsecured:		(The sum of the secu unsecured amounts s match the amount in		mounts should	
		Amount necessary to cure date of the petition:	any default as of the	\$			
		Annual Interest Rate (when	n case was filed)		%		
		☐ Fixed ☐ Variable			_		
10.Is this claim based on a lease?		No Yes. <b>Amount necessary to</b>	cure any default as of	the date o	of the petition	.\$	
11.ls this claim subject to a right of setoff?		No Yes. Identify the property:					
Official Form 410		Proc	of of Claim			page 2	

page 2

12.Is all or part of the claim entitled to priority under 11 U.S.C. § 507(a)?	<b>У</b>	No Yes. <i>Check all tha</i>	t apply:	Amount entitled to priority		
A claim may be partly priority and partly nonpriority. For example in some categories, the law limits the amount entitled to priority.		☐ Domestic supportunder 11 U.S.C.	) §			
	,	Up to \$3,025* of deposits toward purchase, lease, or rental of property or services for personal, family, or household use. 11 U.S.C. § 507(a)(7).				
		☐ Wages, salaries, 180 days before business ends, v	\$			
		☐ Taxes or penaltie 507(a)(8).	\$			
	☐ Contributions to an employee benefit plan. 11 U.S.C. § 507(a)(5).					
		☐ Other. Specify s	ubsection of 11 U.S.C. § 507(a)(_) that applies	\$		
		* Amounts are subject to of adjustment.	o adjustment on 4/1/22 and every 3 years after that for case	s begun on or after the date		
Part 3: Sign Below						
this proof of claim must	_	ck the appropriate bo	ox: Sa	mple Proof of Claim		
9011(b).	☑ I am the creditor.					
If you file this claim	☐ I am the creditor's attorney or authorized agent.					
electronically, FRBP			the debtor, or their authorized agent. Bankruptcy			
to establish local rules		I am a guarantor, su	urety, endorser, or other codebtor. Bankruptcy Ru	le 3005.		
	I understand that an authorized signature on this Proof of Claim serves as an acknowledgment that when calculating the amount of the claim, the creditor gave the debtor credit for any payments received toward the debt.					
	I have examined the information in this Proof of Claim and have a reasonable belief that the information is true and correct.					
	I declare under penalty of perjury that the foregoing is true and correct.					
18 U.S.C. §§ 152, 157 and 3571.	Executed on date 3/29/2021					
			MM / DD / YYYY			
	/s/ Tim Jones					
	Signa	ature				
	Print the name of the person who is completing and signing this claim:					
	Nan	ne	Tim Jones			
	Title	,	First name Middle name Last name Vice President			
	Con	npany	St. Louis Postal Credit Union			
	Add	ress	Identify the corporate servicer as the company if the au 1720 Market St., Rm. 1001	thorized agent is a servicer		
			Number Street St. Louis, MO 63166			
	Con	tact phone	City State ZIP Code  Email			

Official Form 410 Proof of Claim page 3